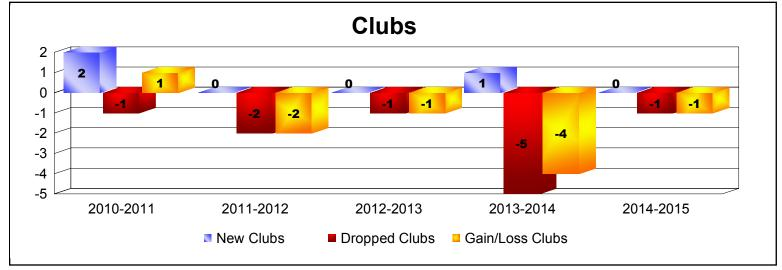
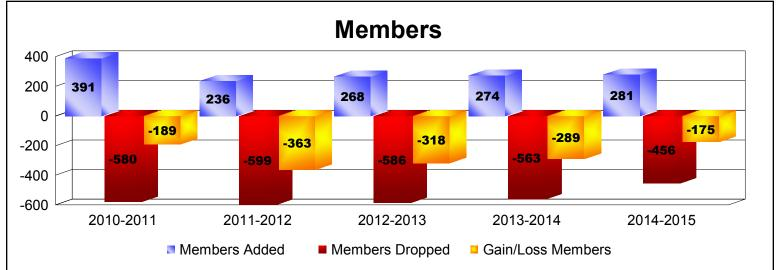
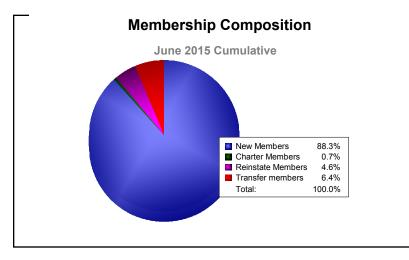
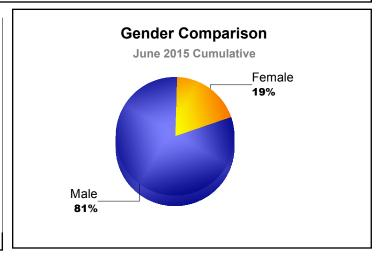
District 108 YB As of June 2015 Cumulative

Year	New Clubs	Dropped Clubs	Gain/ Loss Clubs	New Members	Charter Members	Reinstate Members	Transfer Members	Total Member Added	Total Members Dropped	Gain/ Loss Members
2010-2011	2	-1	1	298	60	7	26	391	-580	-189
2011-2012	0	-2	-2	209	0	12	15	236	-599	-363
2012-2013	0	-1	-1	231	0	13	24	268	-586	-318
2013-2014	1	-5	-4	206	45	13	10	274	-563	-289
2014-2015	0	-1	-1	248	2	13	18	281	-456	-175
Average	1	-2	-1	238	21	12	19	290	-557	-267









MBR0065 Page 1 of 1 7/23/2015 9:08:55AM